

# **MOTIVE T-605**

MODEL	T-605 with Bayonet Cap
VOLTAGE	6
MATERIAL	Polypropylene
DIMENSIONS	Inches (mm)
BATTERY	Deep-Cycle Flooded/Wet Lead-Acid Battery
COLOR	Maroon
WATERING	HydroLink™ Watering System



## 6 VOLT

#### **PHYSICAL** SPECIFICATIONS

BCI	MODEL NAME	VOLTAGE	CELL(S)	TERMINAL TYPE <sup>6</sup>		WEIGHT <sup>H</sup> LBS. (kg)			
000	000 T 005	Т СОБ С		1, 2, 3	LENGTH	WIDTH	HEIGHT F	F0 (00)	
GC2	T-605	0	3		1, 2, 3	1, 2, 3	10.30 (262)	7.13 (181)	11.15 (283)

#### **ELECTRICAL SPECIFICATIONS**

CRANKING PE	RFORMANCE	CAPACITY	<sup>A</sup> MINUTES	CAPACITY <sup>B</sup> AMP-HOURS (Ah)		ENERGY (kWh) INTERNAL RESISTANCE (m		SHORT CIRCUIT CURRENT (amps)		
C.C.A. <sup>D</sup> @ 0°F (-18°C)	C.A. <sup>e</sup> @ 32°F (0°C)	@ 25 Amps	@ 75 Amps	5-Hr	10-Hr	20-Hr	100-Hr	100-Hr		
—	_	383	105	175	193	210	232	1.39		—

#### **CHARGING** INSTRUCTIONS

CHARGER VOLTAGE SETTINGS (AT 77°F/25°C)							
SYSTEM VOLTAGE	6V	12V	24V	36V	48V		
Bulk Charge	7.41	14.82	29.64	44.46	59.28		
Float Charge	6.75	13.50	27.00	40.50	54.00		
Equalize Charge	8.10	16.20	32.40	48.60	64.80		

Do not install or charge batteries in a sealed or non-ventilated compartment. Constant under or overcharging will damage the battery and shorten its life as with any battery.

### **CHARGING TEMPERATURE** COMPENSATION

MADE IN THE

WITH T2 TECHNOLOGY

ADD	SUBTRACT
0.005 volt per cell for every 1°C below 25°C 0.0028 volt per cell for every 1°F below 77°F	0.005 volt per cell for every 1°C above 25°C 0.0028 volt per cell for every 1°F above 77°F
OPERATIONAL DATA	
OPERATIONAL DATA	

OPERATING TEMPERATURE	SELF DISCHARGE
-4°F to 113°F (-20°C to +45°C). At temperatures below 32°F (0°C) maintain a state of charge greater than 60%.	5 – 15% per month depending on storage temperature conditions.

#### **RECYCLE** RESPONSIBLY

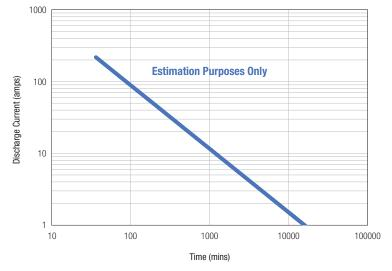


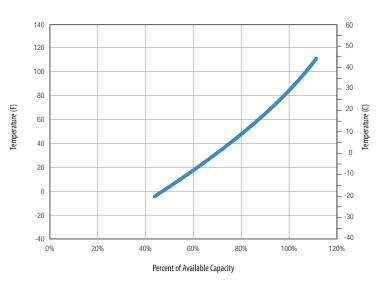
### **STATE OF CHARGE** MEASURE OF OPEN-CIRCUIT VOLTAGE

PERCENTAGE CHARGE	SPECIFIC GRAVITY	CELL	6 VOLT
100	1.277	2.122	6.37
90	1.258	2.103	6.31
80	1.238	2.083	6.25
70	1.217	2.062	6.19
60	1.195	2.040	6.12
50	1.172	2.017	6.05
40	1.148	1.993	5.98
30	1.124	1.969	5.91
20	1.098	1.943	5.83
10	1.073	1.918	5.75

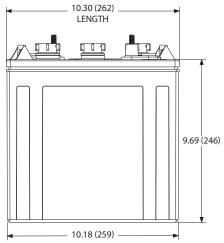
#### PERCENT CAPACITY VS. TEMPERATURE

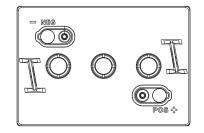
#### **TROJAN T-605 PERFORMANCE**

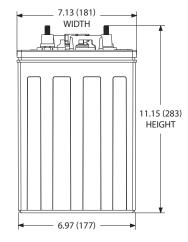












#### **TERMINAL** CONFIGURATIONS<sup>6</sup>

1 ELPT	EMBEDDED LOW PROFILE TERMINAL	2	EHPT	EMBEDDED HIGH PROFILE TERMINAL
	Terminal Height Inches (mm)       1.22 (31)       Torque Values in-Ib (Nm)       95 - 105 (11 - 12)       Bolt       5/16"			<b>Terminal Height Inches (mm)</b> 1.50 (38) <b>Torque Values in-Ib (Nm)</b> 95 – 105 (11 – 12) <b>Bolt</b> 5/16"
3 EAPT	EMBEDDED AUTOMOTIVE POST TERMINAL			·
	<b>Terminal Height Inches (mm)</b> 0.95 (24) <b>Torque Values in-Ib (Nm)</b> 50 – 70 (5.6 – 7.9)			
<ul> <li>A. The number of minutes a battery can deliver when discharged at a constant rate at 80°F (27°C) and maintain a voltage above 1.75 V/cell. Capacities are based on peak performance.</li> <li>B. The amount of amp-hours (Ah) a battery can deliver when discharged at a constant rate at 80°F (27°C) and maintain a voltage above 1.75 V/cell. Capacities are based on peak performance.</li> <li>Dimensions may vary depending on type of handle or terminal. Batteries should be mounted with 0.5 inches (12.7 mm) spacing minimum.</li> <li>C. C. A. (Cell Condition Amount). The dichordron dupit compares which a gave (bit hourse between completion for 20 second at 12°C (18°C) at a woltage.</li> </ul>			is is sometimes refer	rge load in amperes which a new, fully charged battery can maintain for 30 seconds at $32^{\circ}$ F (0°C) at a voltage above red to as marine cranking amps @ $32^{\circ}$ F or M.C.A. @ $32^{\circ}$ F. attery to the highest point on the battery. Heights may vary depending on type of terminal. e only.

C. Dimensions may vary depending on type of handle or terminal. Batteries should be mounted with 0.5 inches (12.7 mm) spacing minimum.
 C. C.A. (Cold Cranking Amps) - the discharge load in amperes which a new, fully charged battery can maintain for 30 seconds at 0°F (-18°C) at a voltage above 1.2 V/cell.



Designed in compliance with applicable BCI, DIN, BS and IEC standards. Tested in compliance to BCI and IEC standards.

TROJAN

#### 800.423.6569 / +1.562.236.3000 / trojanbattery.com

T-605\_DS\_020819

© 2019 Trojan Battery Company, LLC. All rights reserved. Trojan Battery Company is not liable for damages that may result from any information provided in or omitted from this publication, under any circumstances. Trojan Battery Company reserves the right to make adjustments to this publication at any time, without notice or obligation.